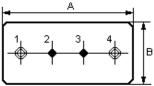
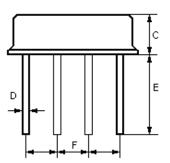


Tel : +44 118 979 1238 Fax : +44 118 979 1283 Email: <u>info@actcrystals.com</u>

The ACTF426A/426.0/F11 is a low-loss, compact, and economical surface-acoustic-wave (SAW) filter in a low-profile metal F-11 case for FRS & PMR mobile radio applications. (Centre frequency 426.0MHz)

1. Package Dimension (F-11)

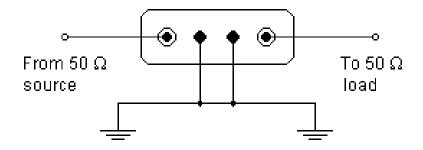




2.		
Pin	Configuration	
1	Input / Output	
4	Output / Input	
2/3	Case Ground	

Dimensions	Data (unit: mm)				
А	11.0±0.3				
В	4.5±0.3				
С	3.2±0.3				
D	0.45±0.1				
E	5.0±0.5				
F	2.54±0.2				

3. Test Circuit



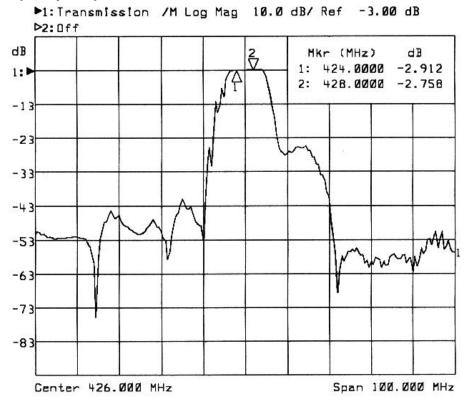
In keeping with our ongoing policy of product evolvement and improvement, the above specification is subject to change without notice.

ISO9001: 2000 Registered - Registration number 6830/2 For quotations or further information please contact us at: 3 The Business Centre, Molly Millars Lane, Wokingham, Berks, RG41 2EY, UK <u>http://www.actcrystals.com</u>

Issue : 1 C1 Date : SEPT 04



4. Typical Frequency Response



5. Performance

5-1. Maximum Ratings

Rating	Value	
RF Power Dissipation	Р	0dBm
DC Voltage	V _{DC}	10V
AC Voltage	V _{AC}	10V 50Hz/60Hz
Operable Temperature Range	T _A	-20 to +60°C
Storage Temperature Range	$T_{ m stg}$	-40 to +85°C

In keeping with our ongoing policy of product evolvement and improvement, the above specification is subject to change without notice.

ISO9001: 2000 Registered - Registration number 6830/2 For quotations or further information please contact us at: 3 The Business Centre, Molly Millars Lane, Wokingham, Berks, RG41 2EY, UK http://www.actcrystals.com

Issue : 1 C1 Date : SEPT 04



Characteristic		Minimum	Typical	Maximum	Unit
Centre Frequency	f _C		426.000		MHz
User Signal Band	BW		±2.0		MHz
Insertion Loss f _C ± 2.0 MHz	IL		3.0	4.5	dB
Absolute Attenuation DC to f_C -20.0MH f_C +25.0MHz to f_C +200.0M		32 38	42 48		dB
Pass Band Ripple f _C ± 2.0 MHz	Δα			2.0	dB
Input / Output Impedance (Nominal)		50Ω // 0pF			

5-2. Electronic Characteristics

i CAUTION: Electrostatic Sensitive Device. Observe precautions for handling!

- 1. The frequency f_c is defined as the midpoint between the 3dB frequencies.
- 2. Unless noted otherwise, all measurements are made with the filter installed in the specified test fixture that is connected to a 50 Ω test system with VSWR ≤1.2:1. The test fixture L and C are adjusted for minimum insertion loss at the filter centre frequency, f_C. Note that insertion loss, bandwidth, and passband shape are dependent on the impedance matching component values and quality.
- 3. Unless noted otherwise, specifications apply over the entire specified operating temperature range.
- 4. The specifications of this device are based on the test circuit shown above and subject to change or obsolescence without notice.
- 5. All equipment designs utilizing this product must be approved by the appropriate government agency prior to manufacture or sale.
- 6. Our liability is only assumed for the Surface Acoustic Wave (SAW) component(s) per se, not for applications, processes and circuits implemented within components or assemblies.

In keeping with our ongoing policy of product evolvement and improvement, the above specification is subject to change without notice.

ISO9001: 2000 Registered - Registration number 6830/2

Issue : 1 C1 Date : SEPT 04

For quotations or further information please contact us at: 3 The Business Centre, Molly Millars Lane, Wokingham, Berks, RG41 2EY, UK

http://www.actcrystals.com